### **Accessing Moodle**

Log into Moodle

https://csumoodle.remote-learner.net/

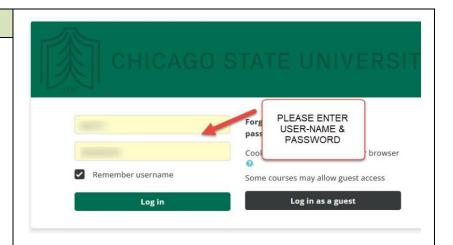
**Username**: The portion of your email address before the @ symbol.

Password: The same password that you use to access your CSU email

account.

Not sure? Call the IT Helpdesk:

773-995-3963



### **Accessing Training Program**

Click your **Dashboard Screen** 

Scroll down to My Dashboard Click on 2024 Annual Ethics Act Training for University Employees course link.

- Ethics

  FALL 2024 Ethics Courses

  2024 Annual Ethics Act Training
- 1. On Green Toolbar: Click 2024 Ethics Act Training
- 2. Click Top Link to Access Module

**2024 Annual Ethics Act Training** for University Employees

How To Access 2024 Annual Ethics Act
Training

2024 Annual Ethics Training

2024 Annual Ethics Training

2024 Ethics Training Reports

Certificate of Completion

MISC.FILES EXTRA DUMP SPACE HIDDEN

3. Click the Enter button to start





## **Navigating the Training Program**

Select the > button in the lower right corner to start and advance through the program.

Click the Menu button in the top right corner to monitor your progress.


Complete the program.



# Certifying and Completing the Training

# IMPORTANT – Training is not complete until the following steps are taken:

- 1. Click on the circle/radio button to certify completion.
- 2. Next, click the arrow button in the lower right corner to proceed.
- 3. Close the browser.



# Accessing Certificate of Completion

- 1. Return to Moodle.
- 2. On green, side toolbar: click top link **Certificate of Completion**
- 3. Print certificate.

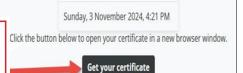


#### **Get Certificate**

Click the **Get your Certificate** button to retrieve your 2024 Ethics Act Training Certificate

## Summary of previously received certificates

CLICK TO ACCESS
CERTIFICATE / VIEW
AND PRINT



Issued

## **Congratulations!**

**Please download** your certificate for your records.

Thank you for completing the 2024 Annual Ethics Act Training

